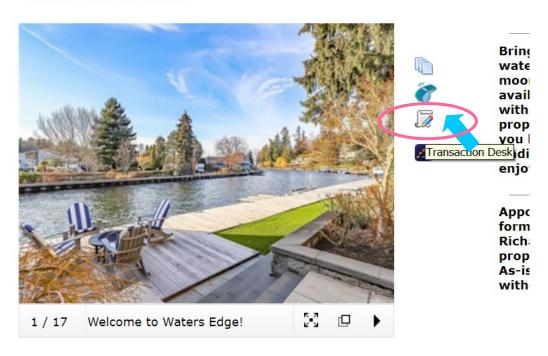


# 1. From the listing, click the "Transaction Desk"

MLS#: **2036222** Status: **Pending (05/12/2023** Community: **Hunts Point** Area: **520** CDOM: **72** 

Community: **Hunts Point**Bedrooms: **3**Bathrooms: **3**Area: **520**SqFt: **4,900**Lot Size: **.** 

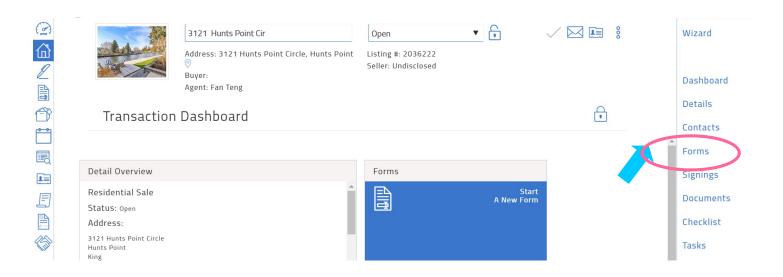
School District: **Bellevue** Potential Terms: **Cash Out** 



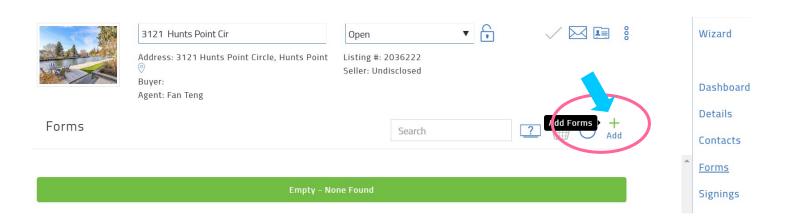




# 2. In "Transaction Desk", click "Forms"



### 2.5. Click "+" to Add Forms"



# RE Buffet



# 3. Search, select and add "Form 40"

# Library forms matching "form 40" Form 40 - Compensation Disbursement Form All Statewide Forms Form 40 - Compensation Disbursement (Buyer Funded)



Form 40 - Compensation Disbursement Form

Form 40A - Compensation Disbursement (Buyer Funded)



### 4. Fill the information

- company's bank info
- No paper check, wire only

AA Fonts

Clause

- The rebate if any

/EST

Buyer Brokerage Firm mus (1) Fill in the following con (2) Sign in the space prov (3) Send a copy to the List (4) Send a copy to the Clo (5) Retain a copy.	mpletely. ided. ting Brokerage Firm.	Тос	day's Date: <u>5/18</u>	3/2023
Buyer Input the Buyer(s) nam	e			
Buyer		Buyer		
Seller Input the Seller(s) name	e	0.11		
Listing No. 2036222	Purchase P	rice:		
Property Address 3121	<b>Hunts Point Circle</b>	<b>Hunts Point</b>	WA	98004
Add	dress	City	State	Zip
Closing Agent Input the Escri	row's name			
Closing Agent's Address				
	dress	City	State	Zip
The Closing Agent is instruction of this form as follows:	ted to disburse the Buyer Brol	kerage Firm's compensatio	n and mail it di	rect with copies
\$ 100,000.00 to WeLak	eside		(Buyer	Brokerage Firm)
Chase#32	5( '161	No paper check, wire	only WA	98004
Add	dress	Спу	State	Zip
\$10,000.00 to Buyer:	as closing cost			
Ad	dress	City	State	Zip
\$				

For security reason, please ask your

office to provide the bank information

Transaction Forms

# RE Buffet

Buyer Brokerage Firm ....

Phone (425) 246-1453

20

21



# 5. Click the "sign" to configure remote sign

Buyer Brokerage (1) Fill in the foll (2) Sign in the sp (3) Send a copy (4) Send a copy (5) Retain a copy	owing comp pace provide to the Listing to the Closin	d. g Brokerage Firm.	Toda	y's Date: <u>5/1</u>	8/2023
Buyer Input the Bu	ıyer(s) name				
Buyer			Buyer		
Seller Input the Se	ller(s) name				
Listing No. 203622	.2	Purchase Pr	Seller		
Property Address		Hunts Point Circle	Hunts Point	WA	98004
	Address		City	State	Zip
Closing Agent Inj	out the Escrow	's name			
Closing Agent's A	ddress				
Closing Agent's A	Address	<u> </u>	City	State	Zip
The Closing Agen of this form as follows:		to disburse the Buyer Brok	erage Firm's compensation	and mail it di	rect with copies
or triis form as folk					
	to WeLakesie	de		(Buyer	Brokerage Firm)
		de /0760 Account#597977161	No paper check, wire or		Brokerage Firm) 98004





# 6. Click "Add Participants" -> "Add New"

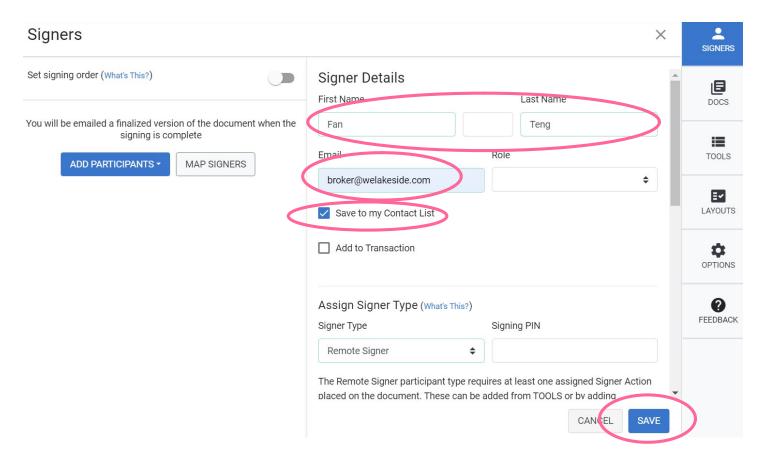
- 100% + 3	3121 Hunts Point Cir - Form 40 - Compensation Disbursement	<b>₽</b>   ₹   <b>9</b>	< BACK	NEXT >
orm 40 - Compensation Disbursement Form		Signers	×	SIGNERS
Form 40 Compensation Disbursement Form Rev. 10/22 Page 1 of 1 CON	©Copyright 2022 Northwest Multiple Listing Serv. MPENSATION DISBURSEMENT FORM ALL RIGHTS RESERVED	Set sign order (What's This?)		DOCS
Buyer Brokerage Firm must: (1) Fill in the following completely. (2) Sign in the space provided. (3) Send a copy to the Listing Brokera; (4) Send a copy to the Closing Agent.		You will be arranged a finalized version of the disigning is complete  ADD PARTICIPANTS * MAP SI		TOOLS
(5) Retain a copy.  Buyer Input the Buyer(s) name  Buyer  Seller Input the Seller(s) name	Buyer	Add New		LAYOUTS
Listing No. 2036222  Property Address 3121 Hunts Po	Purchase Price:	Add from Transaction  Add from Contacts	,	OPTIONS
Closing Agent Input the Escrow's name				





# 7. Fill the remote signer information

- Managing Broker's name (Fan Teng)
- Office email (broker@re-buffet.com)
- Click "Save to my contact List", then "SAVE"



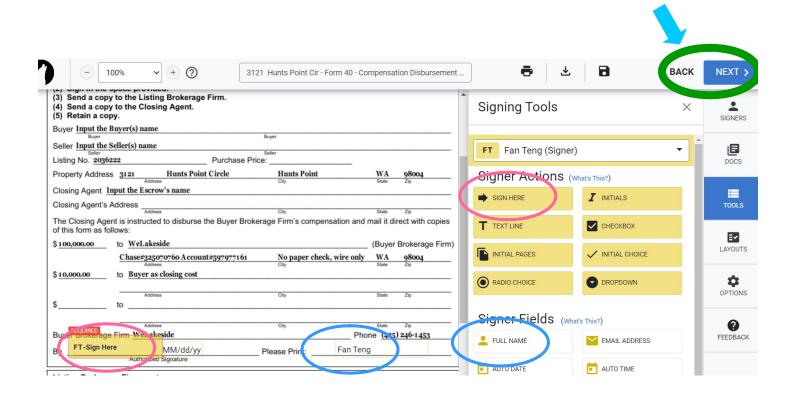




# 8. Define where to sign

- "Authorized Signature"
- "Please Print"

# 9. Click "NEXT" to send the remote sign auto email







# 10. Monitor the sign progress

